



R Features
On the fly processing: EtherCAT
Powerful MCU handles efficient network traffic
2 x RJ-45 bus interface
■ Distance between stations up to 100 m (100 BASE-TX)
■ Support daisy chain connection
■ EtherCAT conformance test tool verified
Removable terminal block connector
■ LED indicators for the I/O status
■ Built-In Inputs and Outputs: 8 DI and 8 DO
■ RoHS compliant
■ ESD Protection 4 KV Contact for each channel
CE FC KOHS

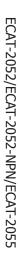
✓ Introduction _

The ECAT-2055 is an industrial slave I/O module built in 8 digital inputs and 8 digital outputs. It is equipped with the EtherCAT* protocol and installed by daisy chain connection that provides a more scalable system with fewer wires. Users can obtain the input and output status not only via the process data but also from its LED indicators. The ECAT-2055 has passed and verified by the conformance test tool, therefore eligible EtherCAT Master or configurator can manipulate it simply and implement your various applications easily.

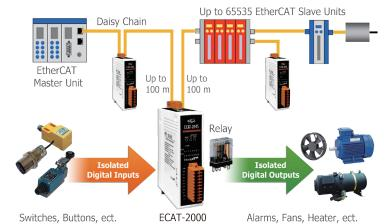
* EtherCAT® is registered trademark and patented technology, licensed by Beckhoff Automation GmbH, Germany.

☑ Hardware Specifications.

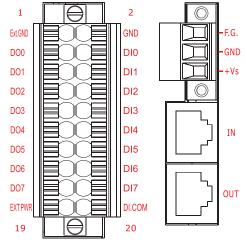
Model		ECAT-2052	ECAT-2052-NPN	ECAT-2055
Digital In	put			
Channels			8	
Input Type	!	Wet (Sin	k/Source)	Wet (Sink/Source) / Dry (Source)
Wet Contact	ON Voltage Level	+10 V ~ +50 V	+3.5 V ~ +50 V	+10 V ~ +50 V
	OFF Voltage Level	+4 V Max.	+2 V Max.	+4 V Max.
Dry	ON Voltage Level	Close to GND	-	Close to GND
Contact	OFF Voltage Level	Open	-	Open
Photo-Isola	ation	3750 VDC		
Digital Ou	ıtput			
Channels			8	
Output Typ	е	Open Source (Source)	Open Collector (Sink)	Open Collector (Sink)
Load Volta	ge	+3.5 ~ 50 V	+3.5 ~ 50 V	+3.5 ~ 50 V
Max. Load Current		100 mA per channel	100 mA per channel	700 mA per channel
Isolation Voltage			3750 Vrms	
Communi	cation Interface			
Connector		2 x RJ-45		
Protocol		EtherCAT		
Distance between Stations		Max. 100 m (100 BASE-TX)		
Data Transfer Medium		Ethernet/EtherCAT Cable (Min. CAT 5), Shielded		
EMS Prot	ection			
ESD (IEC 61000-4-2)		±4 kV Contact for Each Terminal		
EFT (IEC 61000-4-4)		Signal: 1 KV Class A; Power: 1 KV Class A		
Surge (IEC 61000-4-5)		1 KV Class A		
Power				
Input Volta	ige Range	10 V ~ 30 VDC		
Power Consumption		4 W Max.		
Mechanic	al			
Dimension	mensions (H x W x D) 110 mm x 90 mm x 33 mm			
Installation		DIN-Rail Mounting		
Case Material		UL 94V-0 Housing		
Environm	ent			
Operating	ing Temperature -25 ∼ +75°C			
Storage Temperature		-30 ~ +80°C		
Relative Hu	umidity	10 ~ 90% RH, Non-condensing		







☑ Pin Assignments _



☑ Wire Connections .

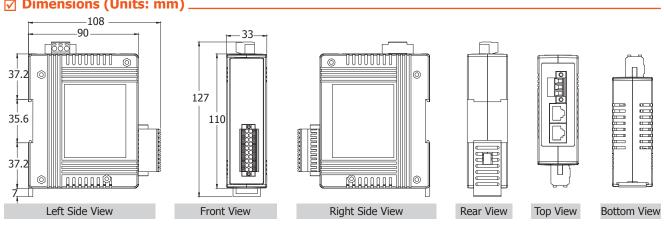
ECAT-2052 / ECAT-2052-NPN / ECAT-2055		
Digital Input /Counter	Readback as 1	Readback as 0
	+10 ~ +50 VDC	OPEN or <4 VDC
Sink	DIX 10K To other channels	DIX 10K To other DI.COM To other
	+10 ~ +50 VDC	OPEN or <4 VDC
Source	DIX 10K	DIX 10K To other channels

ECAT-2055			
Digital Input /Counter	Readback as 1	Readback as 0	
	Close to GND	Open	
Dry	DI.GND +S5 V To other channels	DI.GND +55 V To other channels	

ECAT-2052-NPN / ECAT-2055			
Output Type	ON State Readback as 1	OFF State Readback as 0	
Drive Relay	EXT.PWR DOX	EXT.PWR DOX EXT.GND	
Resistance Load	EXT.PWR DOX EXT.GND	EXT.PWR DOX EXT.GND	

ECAT-2052			
Output Type	ON State Readback as 1	OFF State Readback as 0	
Inductive Load	DOX D Ext.PWR Ext.GND	DOX D Ext.PWR Ext.GND	
Resistance Load	Load DOx Ext.PWR	Load DOx Ext.PWR DD Ext.GND	

☑ Dimensions (Units: mm)



☑ Ordering Information

ECAT-2052 CR	EtherCAT Slave I/O Module with Isolated 8-ch DO and 8-ch DI (RoHS)
ECAT-2052-NPN CR	EtherCAT Slave I/O Module with Isolated 8-ch DO and 8-ch DI (RoHS)
ECAT-2055 CR	EtherCAT Slave I/O Module with Isolated 8-ch DO and 8-ch DI (RoHS)