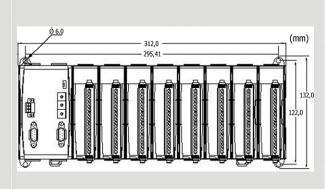


CANopen Series Products

CANopen Remote I/O Unit with 8 I/O Expansions

CE FC





CAN-8823

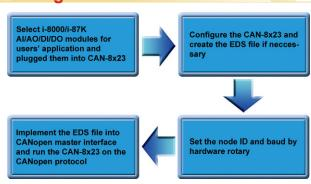
Dimensions

The CAN-8823 main control unit is specially designed for the slave device of CANopen protocol. It follows the CANopen Spec CiA 301 V4.02 and CiA 401 V2.1, and supplies many features for users, such as dynamic PDO, EMCY object, error output value, SYNC cyclic and acyclic ... etc. The CAN-8823 supports up to 8 slots for I/O expansion and suits with a lot of ICP DAS DI / AI / DO / AO modules. User can choose DI/DO/AI/AO modules of **High-profile** I-87K series or I-8000 series to fit the customized practice applications. In addition, we also provide CAN-8x23 Utility to allow users to create the EDS file dynamically.

Features

- NMT: Slave
- Error Control: Node Guarding/Heartbeat Producer
- No. of SDOs: 1 Server, 0 Client
- No. of PDOs: 16Rx, 16Tx
- PDO Modes: Event Triggered, Remotely requested, Cyclic and Acyclic SYNC
- Emergency Message available
- CANopen Version: CiA 301 v4.02
- Device Profile: CiA 401 v2.1
- Produce EDS file Dynamically
- CAN, ERR, and Tx/Rx LED indicator
- Support Hot Swap and Auto-Configuration for high profile I-87K I/O modules

Design Flowchart

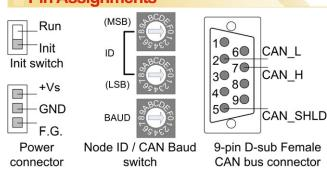


Utility Features



CAN-8x23 main unit can be plugged in the I-8K/I-87K IO modules to create a customized CANopen slave device and application. The CAN-8x23 Utility tool can configure the IO connection path, assembly and application objects information and create the EDS file of the device.

Pin Assignments



Baud Rotary Switch	CAN Baud Rate	Baud Rotary Switch	CAN Baud Rate
0	10 kbps	4	250 kbps
1	20 kbps	5	500 kbps
2	50 kbps	6	800 kbps
3	125 kbps	7	1000 kbps





Hardware Specifications

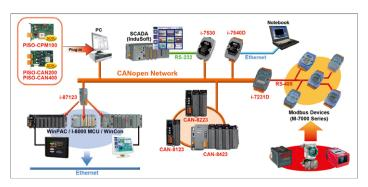
Hardware		
СРИ	80186, 80 MHz or compatible	
SRAM/Flash/EEPROM	512 KB / 512 KB / 2 KB	
NVRAM	31 bytes (battery backup, data valid for up to 10 years)	
RTC (Real Time Clock)	Yes	
Watchdog	Watchdog IC	
Expansion Slot	8 slots	
CAN Interface		
Controller	NXP SJA1000T with 16 MHz clock	
Transceiver	NXP TJA1042	
Connector	9-pin female D-Sub (CAN_L, CAN_SHLD, CAN_H, N/A for others)	
Baud Rate (bps)	10 k, 20 k, 50 k, 125 k, 250 k, 500 k, 800 k, 1 M (By rotary switch)	
Transmission Distance (m)	Depend on baud rate (for example, max. 1000 m at 50 kbps)	
Isolation	3000 V _{DC} for DC-to-DC, 2500 Vrms for photo coupler	
Terminator Resistor	Jumper for 120 Ω terminator resistor	
Specification	ISO-11898-2, CAN 2.0A	
Protocol	CANopen CiA 301 ver4.02, CiA 401 ver2.1	
UART Interface		
COM 1	RS-232 (For configuration)	
LED		
Round LED	PWR LED, RUN LED, ERR LED	
Power		
Power supply	Unregulated $+10 \sim +30 \text{ V}_{DC}$	
Mechanism		
Dimensions	312mm x 132mm x 91mm (W x L x H)	
Environment		
Operating Temp.	-25 ~ 75 °C	
Storage Temp.	-30 ~ 80 °C	
Humidity	10 ~ 90% RH, non-condensing	

LED Indicators

LED	Description
PWR	Indicate the status of power supply
RUN	Indicates the status of the physical layer
ERR	Indicates the condition of the CANopen network state mechanism

Application

Hot Swap & Auto-configuration





Ordering Information

CAN-8823 CANopen Remote I/O Unit with 8 Expansions